



SURFACE MOUNT FAST RECOVERY RECTIFIER

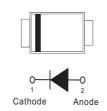
VOLTAGE 50 to 1000 Volt CURRENT 2 Ampere

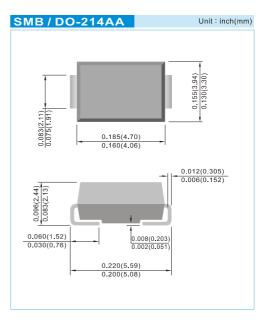
FEATURES

- For surface mounted applications in order to optimize board space
- · Easy pick and place
- Fast Recovery times for high efficiency
- Plastic package has Underwriters Laboratory Flammability Classification 94V-O
- · Glass passivated junction
- Lead free in compliance with EU RoHS 2011/65/EU directive
- Green molding compound as per IEC61249 Std. . (Halogen Free)

MECHANICAL DATA

- Case: JEDEC DO-214AA molded plastic
- Terminals: Solder plated, solderable per MIL-STD-750, Method 2026
- Polarity: Color band denotes cathode end
- Standard packaging: 12mm tape (EIA-481)
- Weight: 0.0032 ounce, 0.092 gram





MAXIMUM RATINGS AND ELECTRICAL CHARACTERISTICS

Ratings at 25°C ambient temperature unless otherwise specified. Single phase, half wave, 60 Hz, resistive or inductive load. For capacitive load, derate current by 20%.

PARAMETER	SYMBOL	FR2A	FR2B	FR2D	FR2G	FR2J	FR2K	FR2M	UNITS
Maximum Recurrent Peak Reverse Voltage	V _{RRM}	50	100	200	400	600	800	1000	٧
Maximum RMS Voltage	V _{RMS}	35	70	140	280	420	560	700	٧
Maximum DC Blocking Voltage	V _{DC}	50	100	200	400	600	800	1000	V
Maximum Average Rectified Current	I _{F(AV)}	2						А	
Peak Forward Surge Current : 8.3ms single half sine-wave superimposed on rated load	I _{FSM}	50					А		
Maximum Forward Voltage at 2A	V _F				1.3				٧
Maximum DC Reverse Current at Rated DC Blocking T _J =25°C Voltage T _J =125°C	I _R	1 150						μΑ	
Maximum Reverse Recovery Time (Notes 1)		150			250 500		ns		
Maximum Junction Capacitance (Notes 2)		40							pF
(Notes 3 Typical Junction Resistance (Notes 4 (Notes 5	R _{eJC}	20 12.5 125				°C / W			
Operating Junction and Storage Temperature Rating		-50 to +150						°C	

NOTES:1. Reverse Recovery Test Conditions: I_F=0.5A, I_R=-1A, I_{rr}=-0.25A

- 2. Measured at 1 MHz and applied V_r = 4 volts.
- 3. 8mm² (0.013mm thick) land areas.
- 4. Mounted on a FR4 PCB with 100cm² copper pad area
- 5. Mounted on a FR4 PCB with min. copper pad area .





RATING AND CHARACTERISTIC CURVES

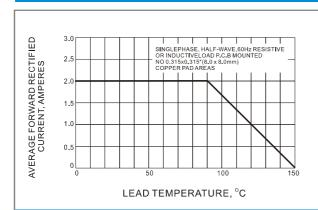


Fig.1 FORWARD CURRENT DERATING CURVE

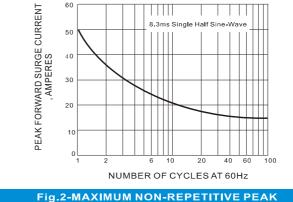


Fig.2-MAXIMUM NON-REPETITIVE PEAK FORWARD SURGE CURRENT

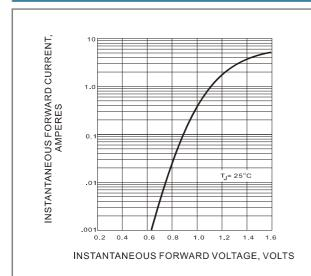


Fig.3-TYPICAL INSTANTANEOUS FORWARD CHARACTERISTICS

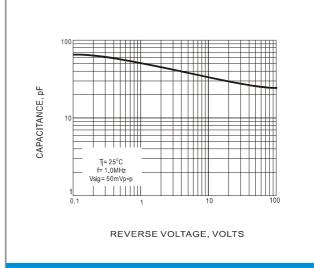


Fig.4 TYPICAL JUNCTION CAPACITANCE

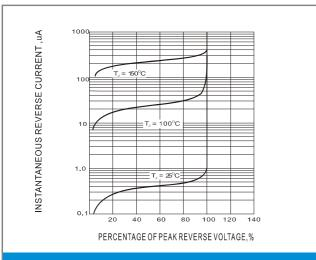


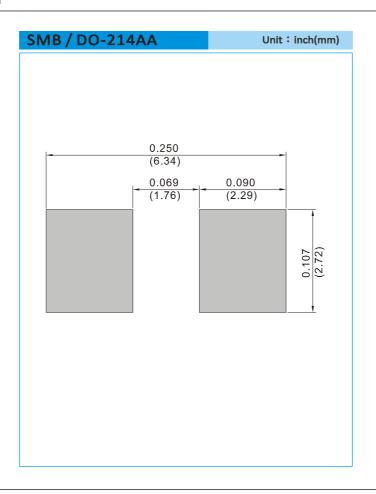
Fig.5-TYPICAL REVERSE CHARACTERISTIC

PAGE . 2 April 14,2016-REV.06





MOUNTING PAD LAYOUT



ORDER INFORMATION

· Packing information

T/R - 3K per 13" plastic Reel

T/R - 0.5K per 7" plastic Reel

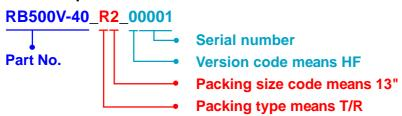




Part No_packing code_Version

FR2A_R1_00001 FR2A_R2_00001

For example:



Packing Code XX					Version Code XXXXX				
Packing type	1 st Code	Packing size code	2 nd Code	HF or RoHS	1 st Code	2 nd ~5 th Code			
Tape and Ammunition Box (T/B)	Α	N/A	0	HF	0	serial number			
Tape and Reel (T/R)	R	7"	1	RoHS	1	serial number			
Bulk Packing (B/P)	В	13"	2						
Tube Packing (T/P)	Т	26mm	X						
Tape and Reel (Right Oriented) (TRR)	Ø	52mm	Y						
Tape and Reel (Left Oriented) (TRL)	L	PANASERT T/B CATHODE UP (PBCU)	U						
FORMING	F	PANASERT T/B CATHODE DOWN (PBCD)	D						





Disclaimer

- Reproducing and modifying information of the document is prohibited without permission from Panjit International Inc..
- Panjit International Inc. reserves the rights to make changes of the content herein the document anytime without notification. Please refer to our website for the latest document.
- Panjit International Inc. disclaims any and all liability arising out of the application or use of any product including damages incidentally and consequentially occurred.
- Panjit International Inc. does not assume any and all implied warranties, including warranties
 of fitness for particular purpose, non-infringement and merchantability.
- Applications shown on the herein document are examples of standard use and operation.
 Customers are responsible in comprehending the suitable use in particular applications.
 Panjit International Inc. makes no representation or warranty that such applications will be suitable for the specified use without further testing or modification.
- The products shown herein are not designed and authorized for equipments requiring high level of reliability or relating to human life and for any applications concerning life-saving or life-sustaining, such as medical instruments, transportation equipment, aerospace machinery et cetera. Customers using or selling these products for use in such applications do so at their own risk and agree to fully indemnify Panjit International Inc. for any damages resulting from such improper use or sale.
- Since Panjit uses lot number as the tracking base, please provide the lot number for tracking when complaining.